

# Implementation Facilitation as a Strategy for Expanding Medications for Addiction Treatment (MAT) in California's Hub and Spoke System

OCTOBER 17<sup>TH</sup>, 2019

Presenters: Lauren Caton, Mark McGovern

**UCLA Integrated Substance Use Program Collaborators:** 

Kendall Darfler, Valerie Pierce Antonini, Gloria Miele, Karen Oliver,

Rick Rawson

Consultants: Karen Oliver

### California Opioid Landscape

5.4 %

opioid-related overdose deaths / 100,000 residents (2018)<sup>2</sup>

Many counties with highest overdose rates have **no access** to MAT through Opioid Treatment Programs (OTPs)<sup>1</sup>

Opioid overdose death rates continue to 
in CA every year<sup>2</sup>

Map of California counties with and without Opioid Treatment Programs (OTP) Data source: Department of Health Care Services (2019)

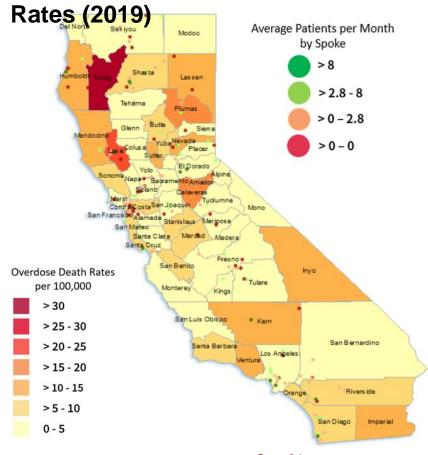




### California Hub & Spoke Model

- 18 "Hub" or OTPs (Opioid Treatment Programs)
- 178 "Spoke" or OBOTs (Office-based Opioid Treatment)
  - Federally Qualified Health Center (FQHCs)
  - SUD Treatment
  - Health Center
  - Hospital
  - Private Practice
- OBOTs with few or no patients are in high overdose death rate counties<sup>1</sup>:
  - Few patients Lassen, Siskiyou, Humboldt
  - No OBOTs Modoc, Del Norte and Yuba

**Availability of Productive Spokes in Counties with High Overdose Death** 

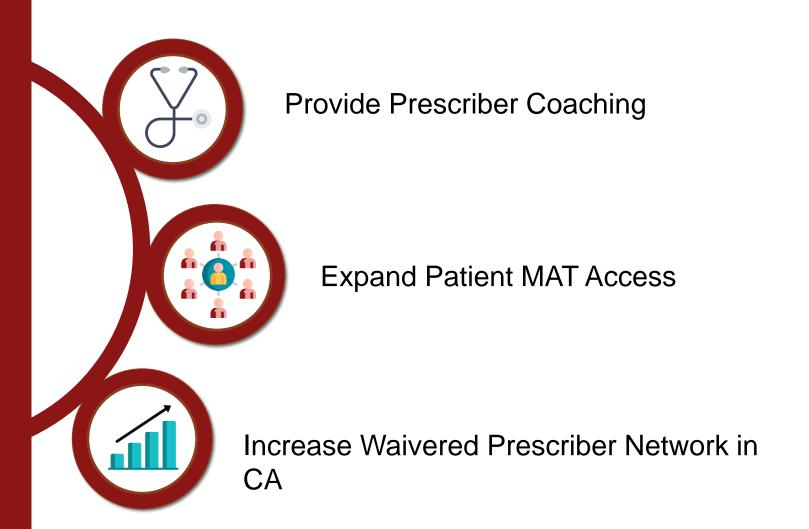


### Implementation Facilitation as a Strategy

- Pairing experienced local practitioners (DATA 2000 of "X-Waivered" Prescribers) with prescribers newly implementing a given procedure
- Uses interpersonal relationships to address adoption challenges through <u>tailored</u> problem solving and support<sup>1</sup>
  - Mental health integration in primary care settings<sup>2</sup>
  - Research utilization among nurse practitioners<sup>4</sup>
- Significant 
   <sup>↑</sup> in uptake of evidence-based practice in clinical settings facing challenges to implementation<sup>2,3</sup>



#### Implementation Facilitation Program Goals:



#### Implementation Facilitation within CA Hub & Spoke

14 active facilitators across the 18 hub "OTPs"

- 6 had prior relationship or work w/ hub
- 8 were matched from the community



- Attitudes & Stigma
- Low provider self-efficacy
- Workflow and resources
- Leadership support
- Lack of expertise for complex cases
- Support for newer prescribers





JCF enters into 'Hub and Spoke' contract

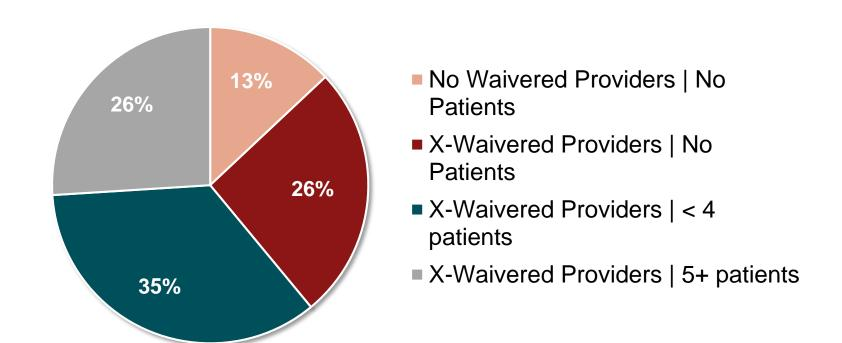


**Data Collection:** Quarterly Implementation Facilitation Tracking Forms



### Clinics Engaged through the IF Program (n=34)

From Sept. 2018 to June 2019

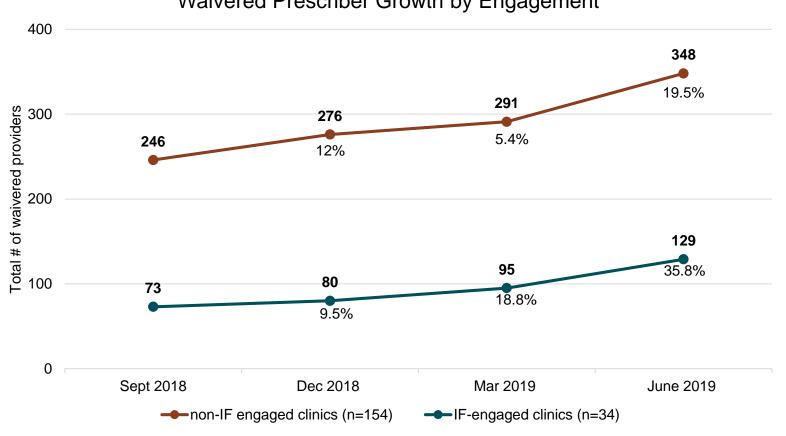


**34** active clinics



#### Increased waiver prescriber growth among IF-engaged clinics compared to non IF-engaged clinics





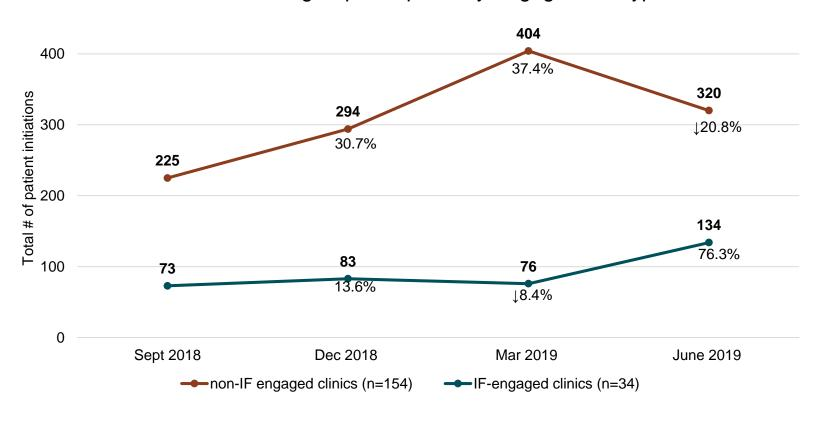
41% growth since program start

77% growth since program start



# Increased growth in patients initiating buprenorphine among IF-engaged clinics compared to non IF-engaged clinics

#### Patients Initiating Buprenorphine by Engagement Type

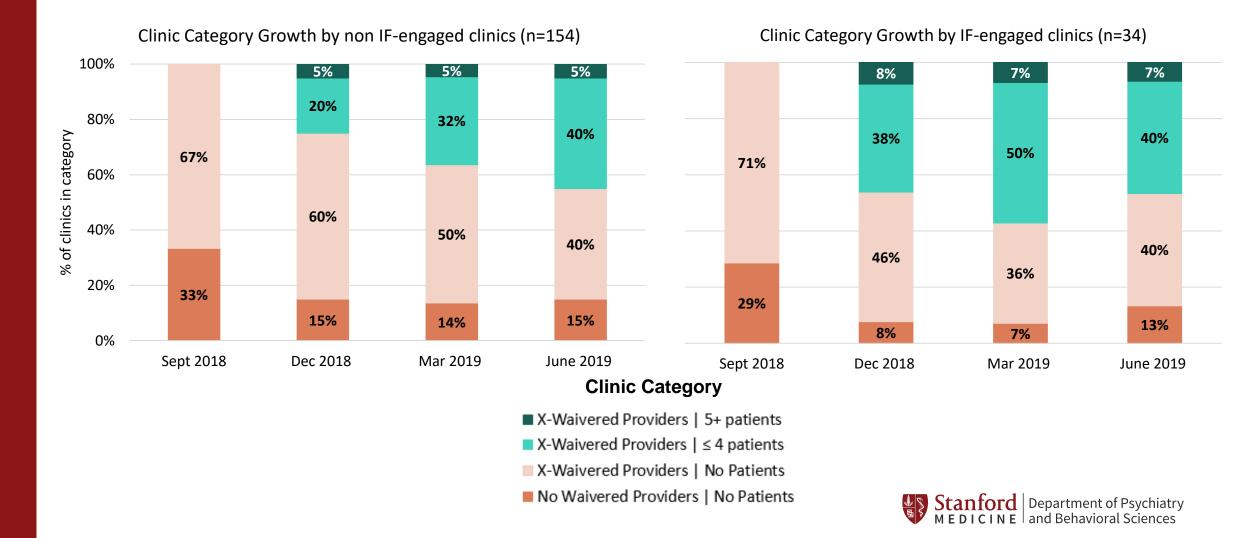


**42%** growth since program start

**84%** growth since program start



# Among spokes with **no provider** or **no patients** from onset: Faster transition to **higher patient loads** for clinics engaged through the IF program



#### Implications for Addiction Health Services Field



**Successes** 

↑ support for newer providers

↑ in patient loads for clinics with lower numbers

#### Limitations

Lack of mandated facilitation tracking

Low overall clinic engagement



**Next Steps** 

Investigating strong facilitator components

Increased adoption speed for evidence-based practices

More tailored approach for adapting training needs to context



#### References

- Darfler, K., Urada, D., Sandoval, J., Santos, A., Gregorio, L., Vazquez, E., Caton, L., Antonini, V., Hall, E., Joshi, V., Teruya, C. (2019). *California State Targeted Response to the Opioid Crisis: 2019 Evaluation Report*. Los Angeles, CA: UCLA Integrated Substance Abuse Programs
- Dougherty, E. (2010). Facilitation as a role and process in achieving evidence-based practice in nursing: a focused review of concept and meaning. *Worldviews Evid Based Nurs.* 7(2):76-89.
- Kirchner J., Ritchie M., Pitcock J., Parker A., Curran M., Fortney J. (2014). Outcomes of a partnered facilitation strategy to implement primary care-mental health. *Journal of General Internal Medicine*. 29(54), 904 912.
- Ritchie M., Parker L., Edlund E., Kirchner J. (2017). Using implementation facilitation to foster clinical practice quality and adherence to evidence in challenged settings: a qualitative study. *BMC Health Services Research*, 17(1).
- Stetler C., Legro W., Rycroft-Malone C., Curran G., Guihan, M. (2006). Role of "external facilitation" in implementation research findings: A qualitative evaluation of facilitation experiences in the Veterans Health Administration. *Implementation Science*. 1(1).



#### **Presentation Contacts**

Lauren Caton | lauren.caton@stanford.edu
 Stanford University School of Medicine

Mark McGovern | mpmcg@stanford,edu
 Stanford University School of Medicine



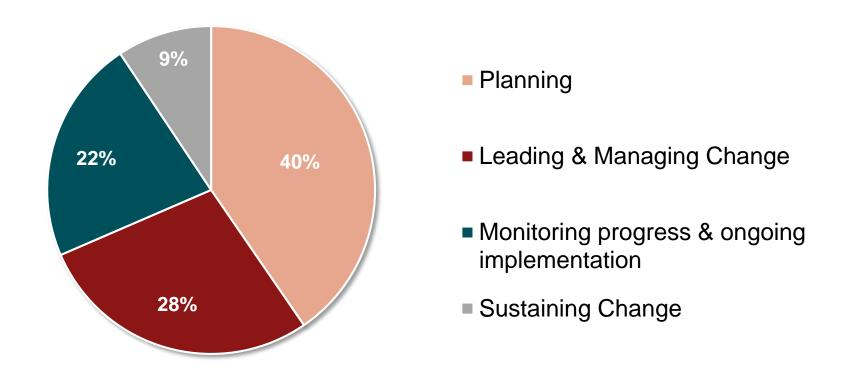
# Questions?

# Supplemental Slides



### Clinic Engagements\* by Activity Type (n=235)

From Sept. 2018 to June 2019



~70% interactions focused on early-stage activities



<sup>\*</sup>engagements - contact with an active or potential clinic, includes repeated interactions with the same clinic

### Breakdown of Spokes by Type

#### **Overall Hub & Spoke System**

- Federally Qualified Health
   Center (FQHCs) (55%)
- SUD Treatment (30%)
- Health Center (17%)
- Hospital (10%)
- Private Practice (6%)
- Pain Clinic, Behavioral Health, Telemedicine

#### **Engaged through IF program**

- Federally Qualified Health
  Center (FQHCs) (31%)
- Health Center (31%)
- SUD Treatment (19%)
- Behavioral Health (6%)
- Telehealth, Private Practice,
   Pain Clinic, Hospital

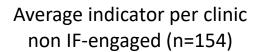
## Tracking Form

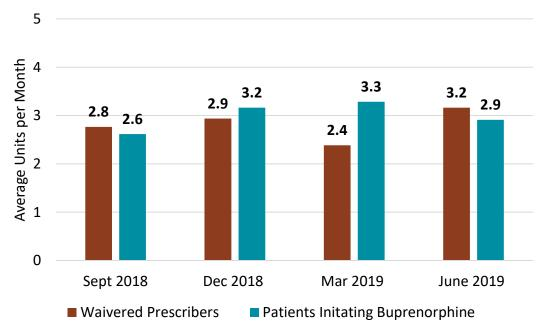
#### Expert Facilitator Dyad Tracking Form

Activity Codes	Expert Facilitator Name	Hub Contract Name:	

	Date of Interaction	Spoke Name	Spoke Type (Leave blank if unsure, but must have spoke name )	Interaction Type	Communication Type	Estimated Meeting Length	Facilitation Activity Codes	Notes (optional)
:	10/2/2018	XYZ Community Health Center	X-Waivered Providers   ≤ 10 patients	One-on-one	Phone	05 hr	Planning	Goals for prescriber #s
	10/15/2018	Bonds Health Clinic	X-Waivered Providers   No Patients	Site Visit	In-person	1 - 2 hrs	Planning	
	11/21/2018	DiMaggio Medical Center	X-Waivered Providers   ≤ 10 patients	One-on-one	Phone	05 hr	Planning	
	12/13/2018	Dr. Bumgarner - Private Practice	No Waivered Providers   No Patients	One-on-one	Phone	05 hr	Planning	
	12/20/2018	Bonds Health Clinic	X-Waivered Providers   ≤ 10 patients	One-on-one	Teleconference	05 hr	Leading & Managing Change	

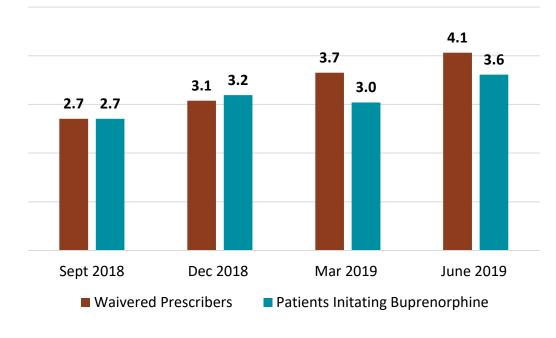
# Higher average waivered prescribers and patients initiating buprenorphine per clinic for IF-engaged clinics





14% program growth11% program growth

Average indicator per clinic IF-engaged (n=25)



50% program growth34% program growth

